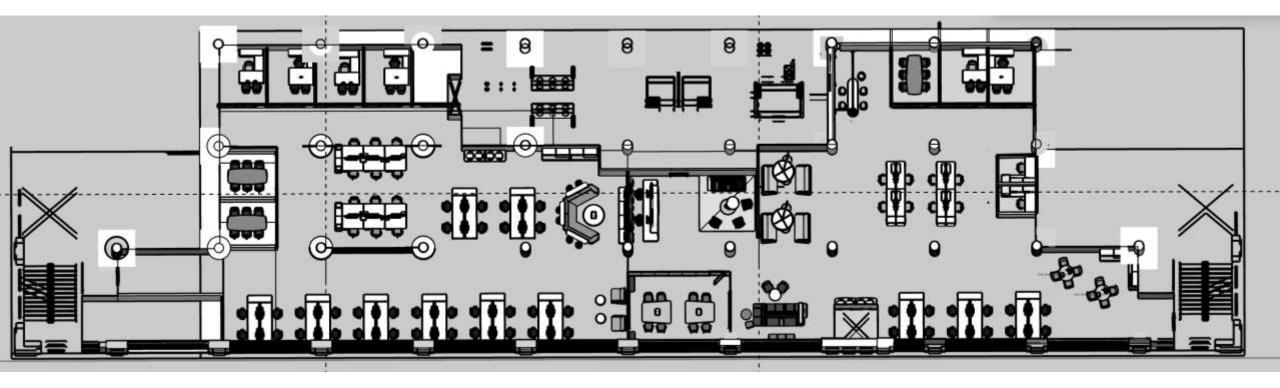
PORTFOLIO III: FINAL SCHEMATICS

FURNITURE PLAN

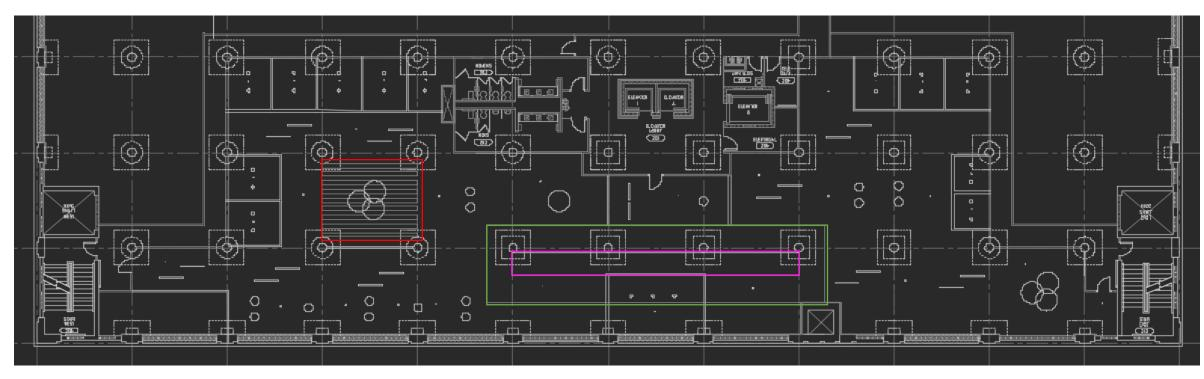




REFLECTED CEILING PLAN







LIFE SAFETY PLAN

LEGEND

N



SPRINKLERED

SPRINKLERED

SPRINKLERED

FIRE STAND PIPE

FIRE EXTINGUISHER

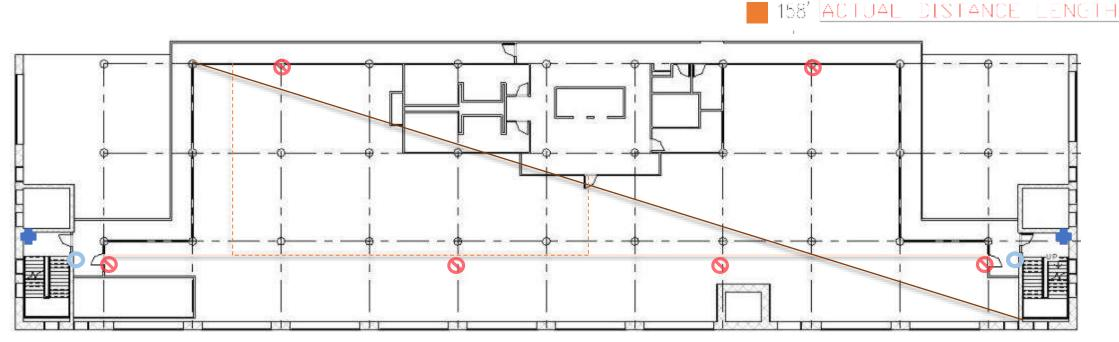
FIRE HOSE

219' DISTANCE BETWEEN EXITS

JOUR WIDTH

5'6 CERRIDER WIDTH

214' DIAGONAL LINE LENGTH



FLOOR PLAN NOT TO SCALE

LIFE SAFETY PLAN

Building Constru	iction and C	Occupancy				23						155
		Sprir	nklers? Occupa		ancy Type							
		Yes		В								6
Exit Requiremen	nts: Numbe	r and Arra	ngement of	Exits				-				
	# of Exits				Travel Distance				Arrangement: Means of Egress			
Space Designation	Required		Shown on Plans		Allowable Distance		Actual Distance Shown on Plans		Req'd Distance Between Exits		Actual Distance Shown on Plans	
Suite 3100	2		3		300'-0"		158'		71'		219'	
Notes:												
Use Group or Space	(A	V	(E	3)				Ō		Exit Wid	Ith (Inches)	
	Area = Sq. Ft.		Area per Occupant		Calculated Occupant Load = A/B		Egress per Occupant		Required Width = (A/B)xC		Actual Width	
Designation					HAMPENN		Stair	Level	Stair	Level	Stair	Level
Suite 3100	10,087		100		100		.3"	.2"	30"	20"	62"	62"
Notes:												
												-

E-W SECTION







COLOR RATIONALE

- TEXTURES INSPIRED BY THE SCENICRAILROAD
- BRIGHT, INVITING

 COLORS INSPIRED BY

 URBAN GRAFFITI TO

 BOOST OFFICE MORALE AND

 REPRESENT RICHMOND'S

 DEMOGRAPHIC

 PERSONALITY



RENDERED PERSPECTIVES


RECEPTION





RENDERED PERSPECTIVES


LOUNGE





RENDERED PERSPECTIVES

WORKSTATION






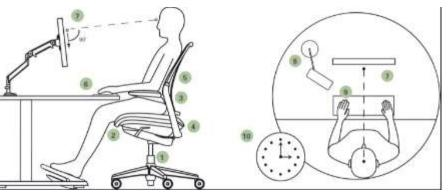
SERIES 5 HEIGHT-ADUSTABLE DESK

ANTHROPOMETRICS & ERGONOMICS



- Seating and Desk systems with multiple ways to adjust to stay comfortable for hours in different positions
- 6' wide isle to ensure wheelchair accessibility and easy movement between people
- Lounge seating that is compacted for easy transition yet still comfortable
- 23"-49" high adjustable workstations





USER CHALLENGES

- Design is easy flowing, spatial in some areas, pick where you want to work based on your preference that day
- Bright colors and patterns and firm furniture influence easy, non-stressful workdays
- Easy navigation, get in and get out if your busy



Used bright bold color options:

- Familiar within African-American culture and preferences.
- Ways younger Richmond locals express themselves and their hobbies